

Model-Based Design for Video/Image Processing Applications

The MathWorks

Agenda

- Model-Based Design
- From MATLAB and Simulink to Altera FPGA
 - Step-by-step design and implementation of edge detection algorithm
 - NTSC-to-HD video converter design
- Roadmap for Model-Based Design and next steps

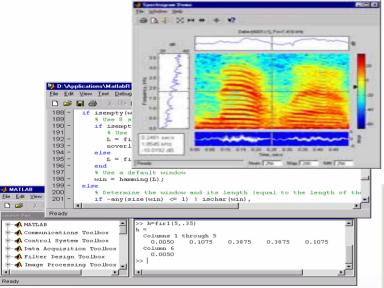


The MathWorks Mission

Accelerating the Pace of Engineering and Science

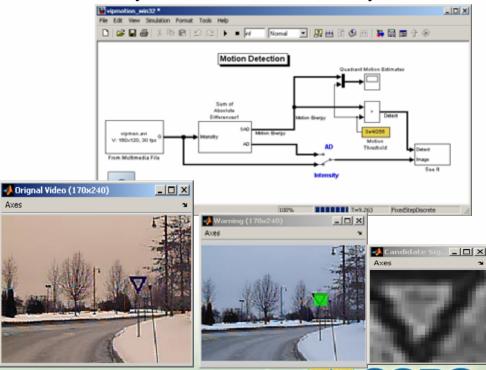
MATLAB[®]

The leading environment for technical computing



SIMULINK[®]

The leading environment for modeling, simulating, and implementing dynamic and embedded systems





The MathWorks



IDT-Newave Reduces Semiconductor Design Time by Months



Realtek Cuts Development Time by 50%, Takes the Lead in New-Generation High Definition Audio (HDA) CODECs



Session Goal:

Solutions to Address Today's Design Challenges

- Breaks in conventional design flows
- Verification of complex FPGA designs

- Solution Model-Based Design
 - Integrated environment for simulation, implementation, testing, and verification of complex systems
 - Path to implementation on FPGA devices and digital signal processing (DSP) processors

Deliver better products in less time



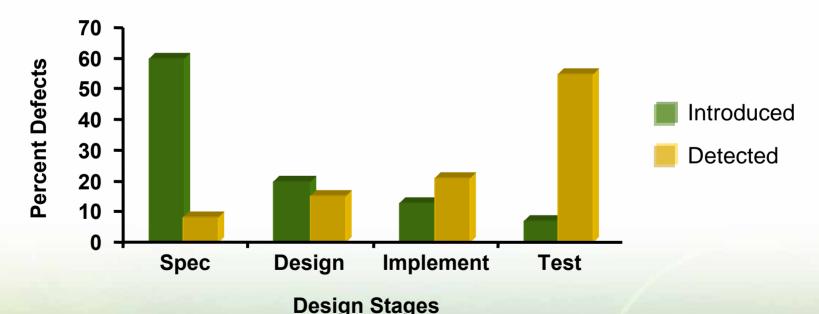
Agenda

- Model-Based Design
- From MATLAB and Simulink to Altera FPGA
 - Step-by-step design and implementation of edge detection algorithm
 - NTSC-to-HD video converter design
- Roadmap for Model-Based Design and next steps



Design Failure and Time-to-Market in Embedded Systems

- Survey of ~1000 developers across multiple industries:
 - 54% of projects behind schedule
 - < 1/3 were within 10% of intended performance/feature requirements</p>
 - >30% failed to meet 50% of performance/feature requirements



Source: Embedded Market Forecasters, July 2003




Problems with Traditional Workflows

Requirements / Specifications



Text
documents
prevents rapid
iteration

Design



Physical prototypes incomplete, expensive

Implementation



Manual implementation separate tools & human error

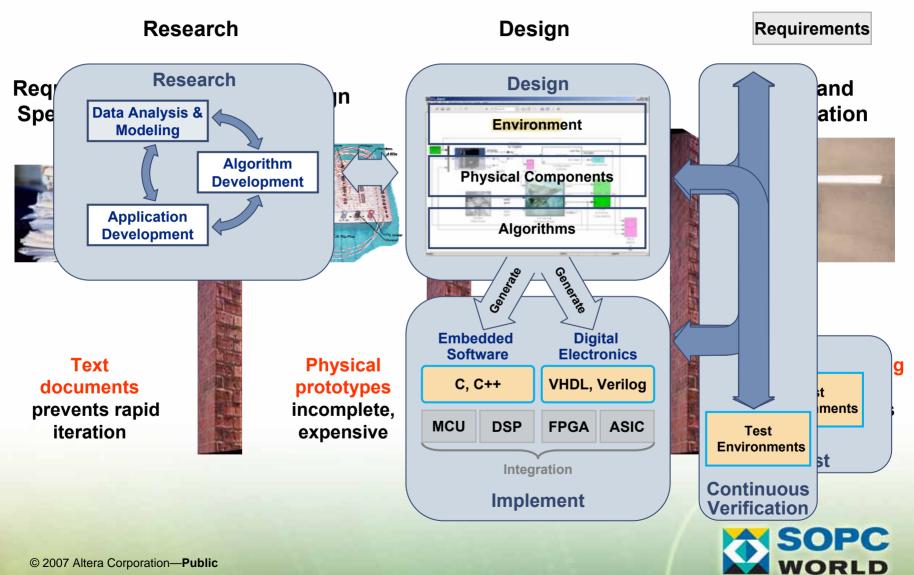
Test and Verification



Traditional testing errors found late in process



Model-Based Design Workflow



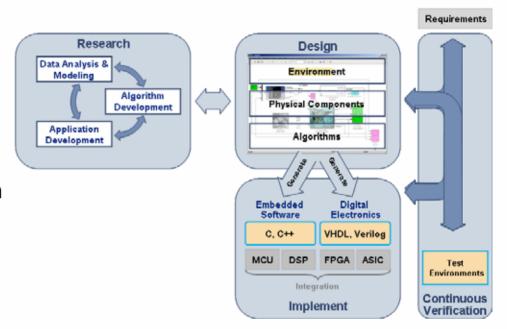
The Benefits of Model-Based Design

Characteristics

- Behavioral system modeling immediately
- Fixed-point modeling for hardware equivalency
- Automatic HDL code generation
- HDL and system model cosimulation

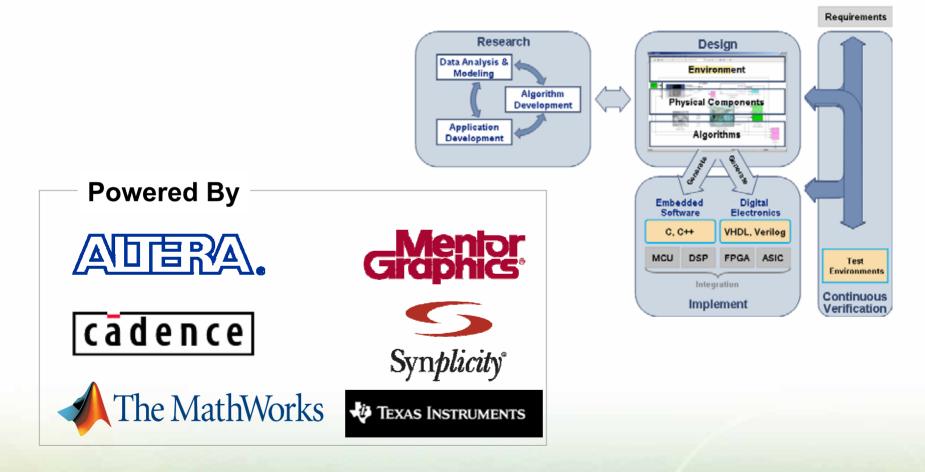
Benefits

- Validate design specification
- Rapid design iteration
- Accelerated time-to-first HDL
- Verify the implementation to a complete and valid specification.





Industry Partners for Model-Based Design





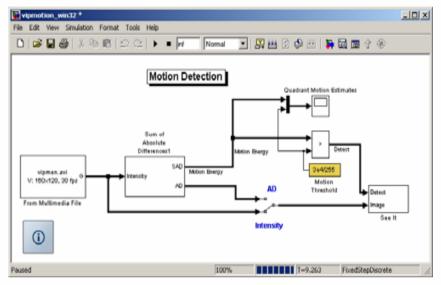
Agenda

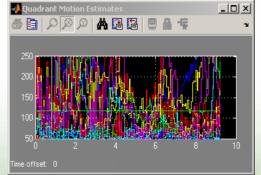
- Model-Based Design
- From MATLAB and Simulink to Altera FPGA
 - Step-by-step design and implementation of edge detection algorithm
 - NTSC-to-HD video converter design
- Roadmap for Model-Based Design and next steps



What is Simulink?

- Simulation, modeling, and design environment
- Key features
 - Hierarchical, componentbased modeling
 - MATLAB® integration
 - Extensive library of predefined blocks
 - Application-specific libraries
 - Open Application Program Interface (API)










Simulink Libraries and Blocksets

Example: Video and Image Processing Blockset

- Analysis and enhancement
- Conversions
- **Filtering**
- Geometric transforms
- Morphological operations
- Sinks
- Sources video inputs
- **Statistics**
- Text and graphics
- **Transforms**
- **Utilities**



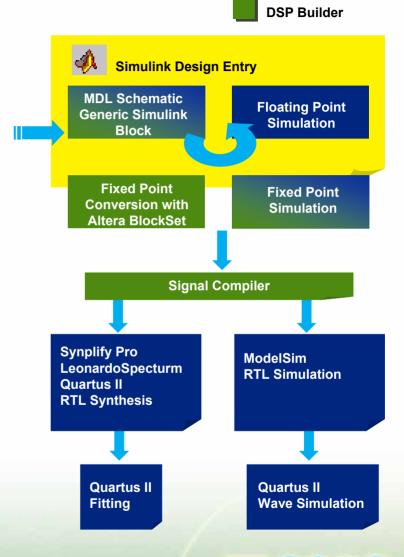


What is Altera DSP Builder?

Start

- Altera's interface between Quartus® II design software and MATLAB/Simulink
- Altera blockset
 - Library of optimized fixed-point Simulink functions
- Altera DSP IP
 - Open Core
- Signal compiler utility
 - Converts between Simulink and Altera domain
- Hardware Debug
 - Hardware-in-the-Loop/ SignalTap[®] II

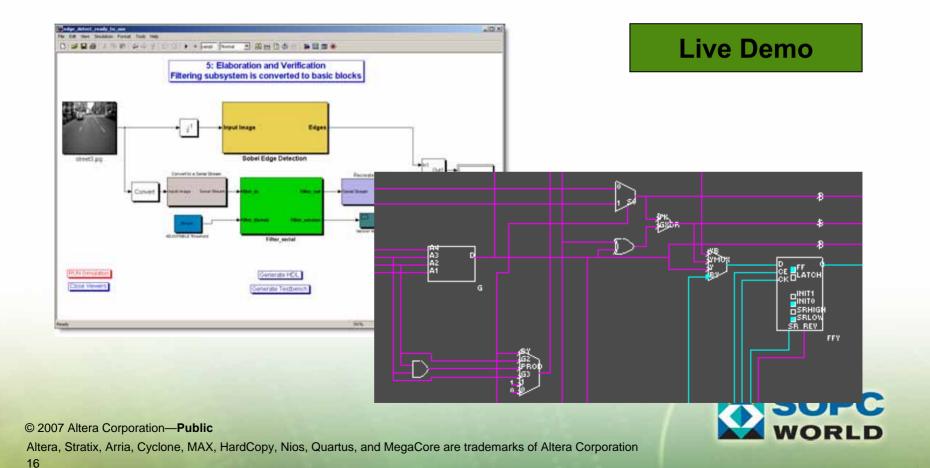
DSP Builder is Developed, Sold, and Supported by Altera





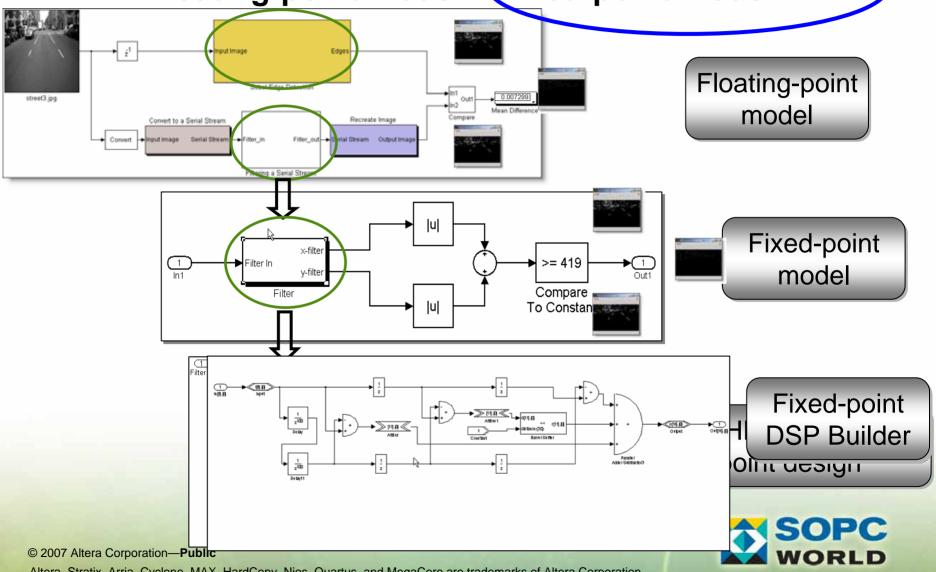
Case Study

Implementing Sobel Edge Detection Algorithm on an Altera FPGA

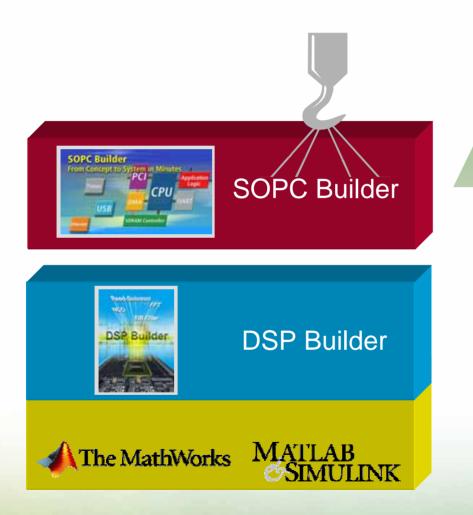


Edge Detection Case Study

Floating-point model ≡ Fixed-point model = HDL



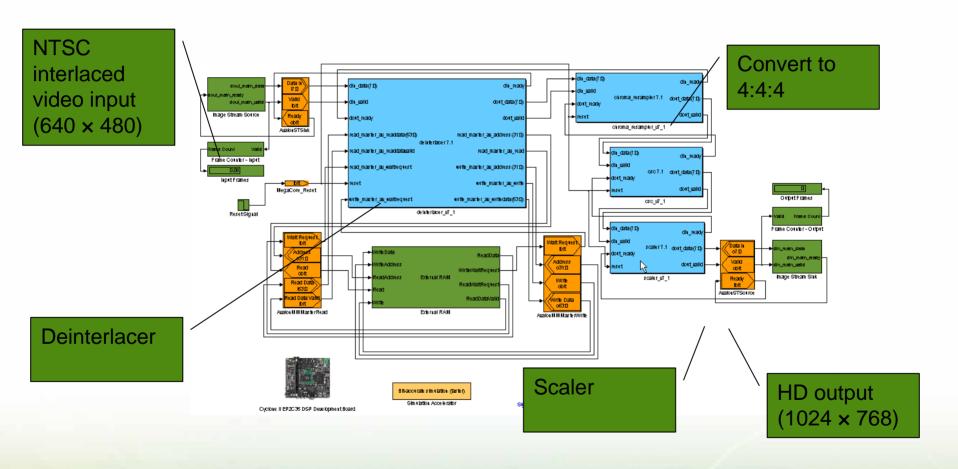
Completing Design Flow from Simulink to Altera FPGAs



DSP System Development



Additional Demo at The MathWorks Exhibit: NTSC Video to HD Converter





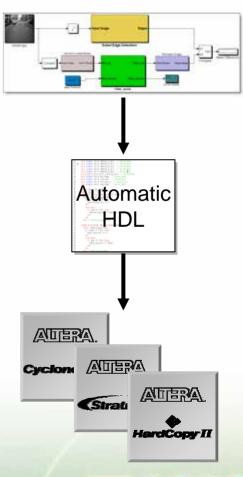
Agenda

- Model-Based Design
- From MATLAB and Simulink to Altera FPGA
 - Step-by-step design and implementation of edge detection algorithm
 - NTSC-to-HD video converter design
- Roadmap for Model-Based Design and next steps



Simulink HDL Coder for Automatic HDL Code Generation

- Simulink HDL Coder generates 'correct-by-construction' HDL
 - Matches fixed-point system model
 - Reduces verification burden
 - Produces testbench in minutes
 - Stimulus Response auto-capture
 - Pre- & self-documenting
- The MathWorks and Altera working to support import of HDL from Simulink HDL Coder into DSP Builder





In Summary

- Model-Based Design enables faster design times and increased quality
- Simulink for Model-Based Design
 - Single environment to simulate, implement, test, and verify complex video systems
- The Altera / MathWorks partnership
 - Providing Model-Based Design from design capture to hardware implementation
 - Altera DSP Builder provides rapid compilation of designs to Altera semiconductor devices
 - Tighter integration underway between DSP Builder and Simulink HDL Coder



Next Steps

- Visit the MathWorks booth and talk to our engineers
 - Check out designs and demos
 - Ask for a trial, or schedule a meeting for your company

Thank You!





Thank You!